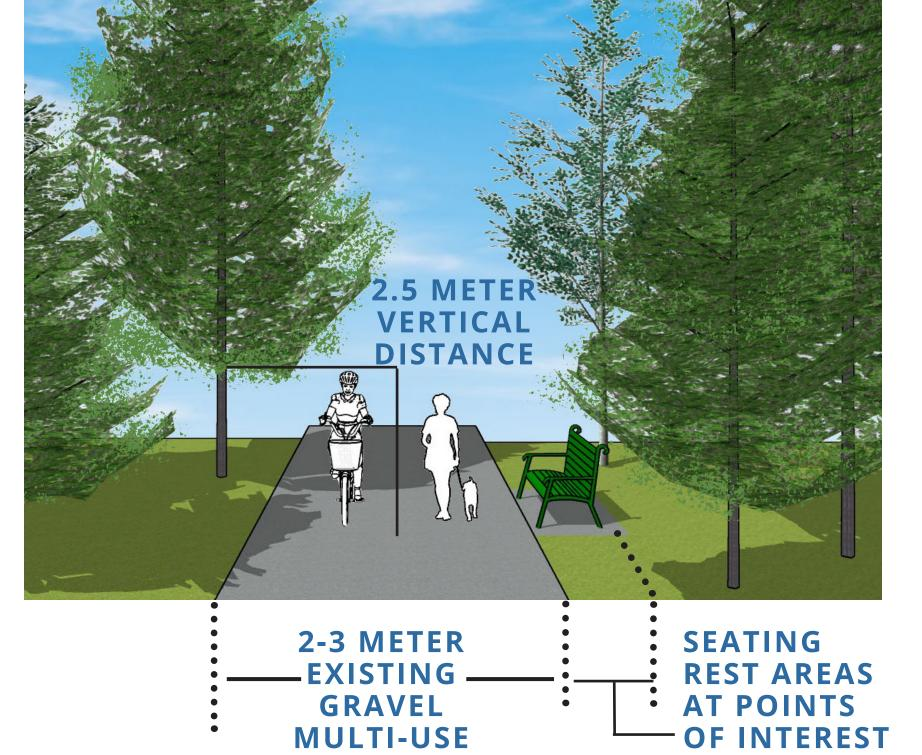



LEGEND	NAME	WIDTH	SURFACE	TYPE OF USE	LEVEL OF USE	LONGITUDAL SLOPE
	Green Necklace	3 meters		Walking, jogging, cycling, strollers wheelchairs, maintenance vehicles with low level lighting	High	Maximum 8% (1:12)
	Main Park Trail	2-3 meters	Well compacted gravel	Walking, jogging, cylcing, maintenance vehicles	High	Maximum 8% (1:12), otherwise 10% (1:10)
	Multi-use Loop Trail	1- 2 meters	Gravel where needed, compacted soil surface, hard surfaced, wood ramps where needed	Walking, jogging, mountain biking	High-moderate	Maximum 8% (1:12) where possible, otherwise 15% (1:7)
	Nature Trail	1-2 meters	•	Walking, jogging, hiking. Mountain biking not permitted	Low-moderate	Maximume 20% (1:5), otherwise some difficult sections are 40% (1:2.5)



TRAIL TO

REMAIN



TRAIL TO REMAIN

## MAIN PARK TRAIL SECTION & PHOTO EXAMPLE






- 1-2 METER - MULTI-USE COMPACTED SOIL SURFACE

1-2 METER
MULTI-USE
COMPACTED
SOIL SURFACE

## MULTI-USE LOOP TRAIL & PHOTO EXAMPLE





1-2 METER EXISTING
SURFACING NATURE
TRAIL

1-2 METER
MULTI-USE
COMPACTED
SOIL SURFACE

## NATURE TRAILS SECTION & PHOTO EXAMPLE

## SUITABLE FOR MOUNTAIN BIKING AND HIKING

- SUITABLE FOR HIKING ONLY
- SUITABLE WALKING, JOGGING, BABY STROLLERS, AND HIKING