125 East 20th

van der Zalm + associates inc. Parks & Recreation + Civil Engineering Urban Design + Landscape Architecture



Re-Issued for Rezoning

Contact Information van der Zalm + associates Inc. Project Landscape Architecture

Suite 1 - 20177 97th Avenue Langley, British Columbia, V1M 4B9 t. 604 882 0024 f. 604 882 0042

Jennifer@vdz.ca 604 546 0934 Alternate contacts (incase away):

Mark van der Zalm

mark@vdz.ca o. 604 882 0024 x22

Principal Landscape Architect

Primary project contact:

Other Key Contacts:

Vancouver Resource Society Project Owner

#310 - 2006 West 10th Ave Vancouver, B.C. t. 604 7311020

NSDA Architects Project Building Architecture

201-134 Abbott St Vancouver BC Canada V6B 2K4 t. 604 669 1926 f. 604 683 2241 info@nsda.bc.ca

Core Project Manager

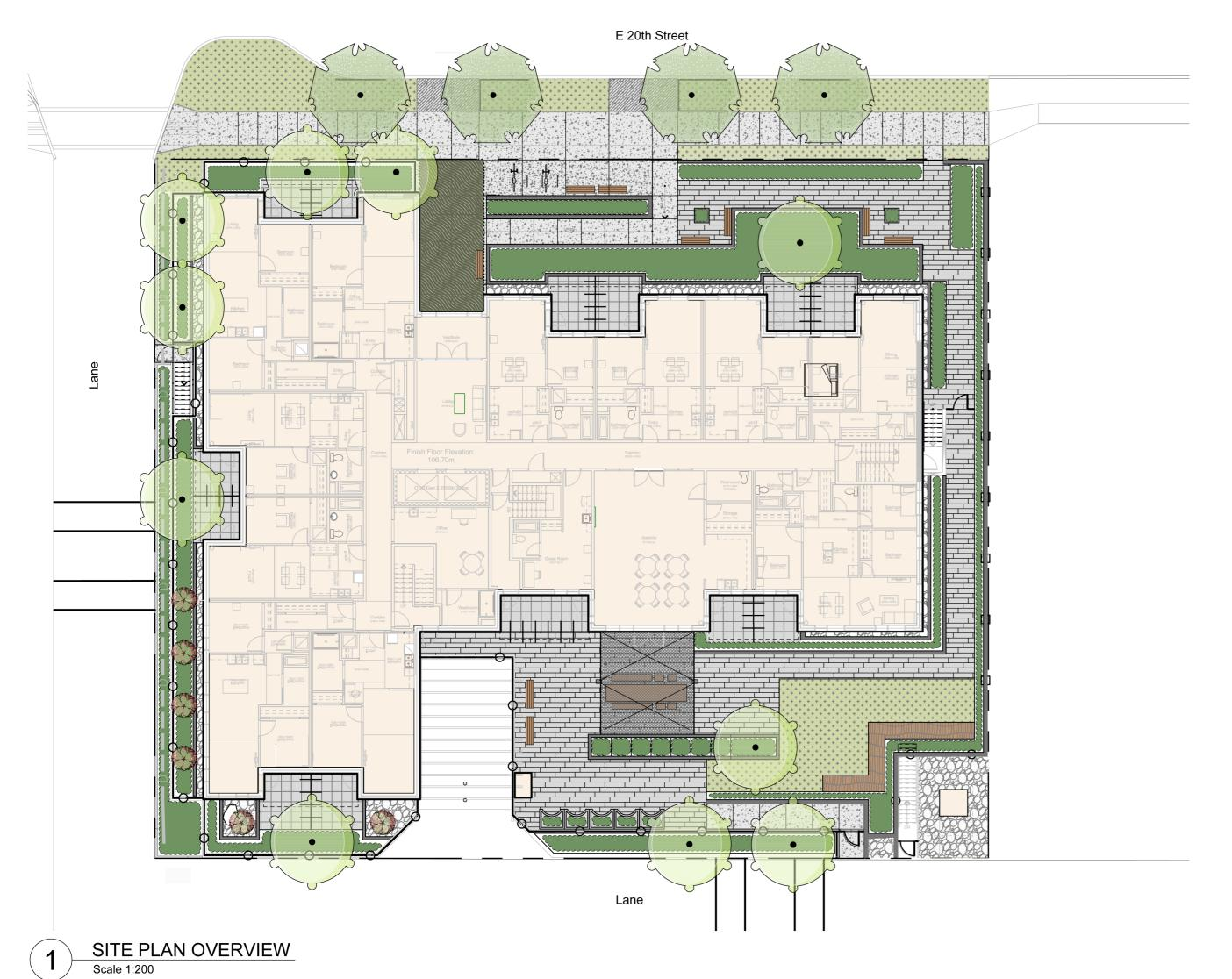
102 - 375 Lynn Avenue North Vancouver BC Canada V7J 2C4 Cormac Linehan, P.Eng t. 778.835.5430 cormac@corepm.ca

Legal Address and Description:

LOTS 35 AND 36 OF
LOTS 4 AND 5, PLAN 1102 AND LOTS 37 TO 39 OF LOT 6,
PLAN 1163 ALL OF BLOCK 7 DISTRICT LOT 549
PIDS: 012-180-360, 012-180-386, 012-180-611, 012-180-629 AND 012-180-6
125 EAST 20TH STREET, NORTH VANCOUVER, B.C.

Landscape Sheet List Table

Sheet Number	Sheet Title	Sheet Number
L-01	COVER SHEET	L-01
L-02	TREE RETENTION AND REMOVAL PLAN	L-02
L-03	LANDSCAPE PLAN	L-03
LD-01	DETAILS	LD-01
LD-02	DETAILS	LD-02
LD-03	DETAILS	LD-03
LD-04	PRECEDENTS	LD-04
LS-01	SECTION	LS-01





5	JW	Re-issued for Rezoning	Dec 17, 2018	
4	JW	Issued for Rezoning	June 11, 2018	
3	LJ	Issued for Review	June 8, 2018	
2	LJ	Issued for Rezoning	May 24, 2018	
1	LJ	Issued for Review	May 18, 2018	
No.	Ву:	Description	Date	
REVISIONS TABLE FOR DRAWINGS • Copyright reserved. This drawing and design is the property of van der Zalm + associates inc. and may not be reproduced or used for other projects without permission.				

REVISIONS TABLE FOR SHEET Project:

125 E 20TH

Location: 125 East 20th Street, North Vancouver BC

Drawn:	Stamp:
LJ	
Checked: JW	
Approved:	Original Sheet Size:
MVDZ	24"x36"
Scale:	CONTRACTOR SHALL CHECK ALL DIMENSIC ON THE WORK AND REPORT ANYDISCREPA

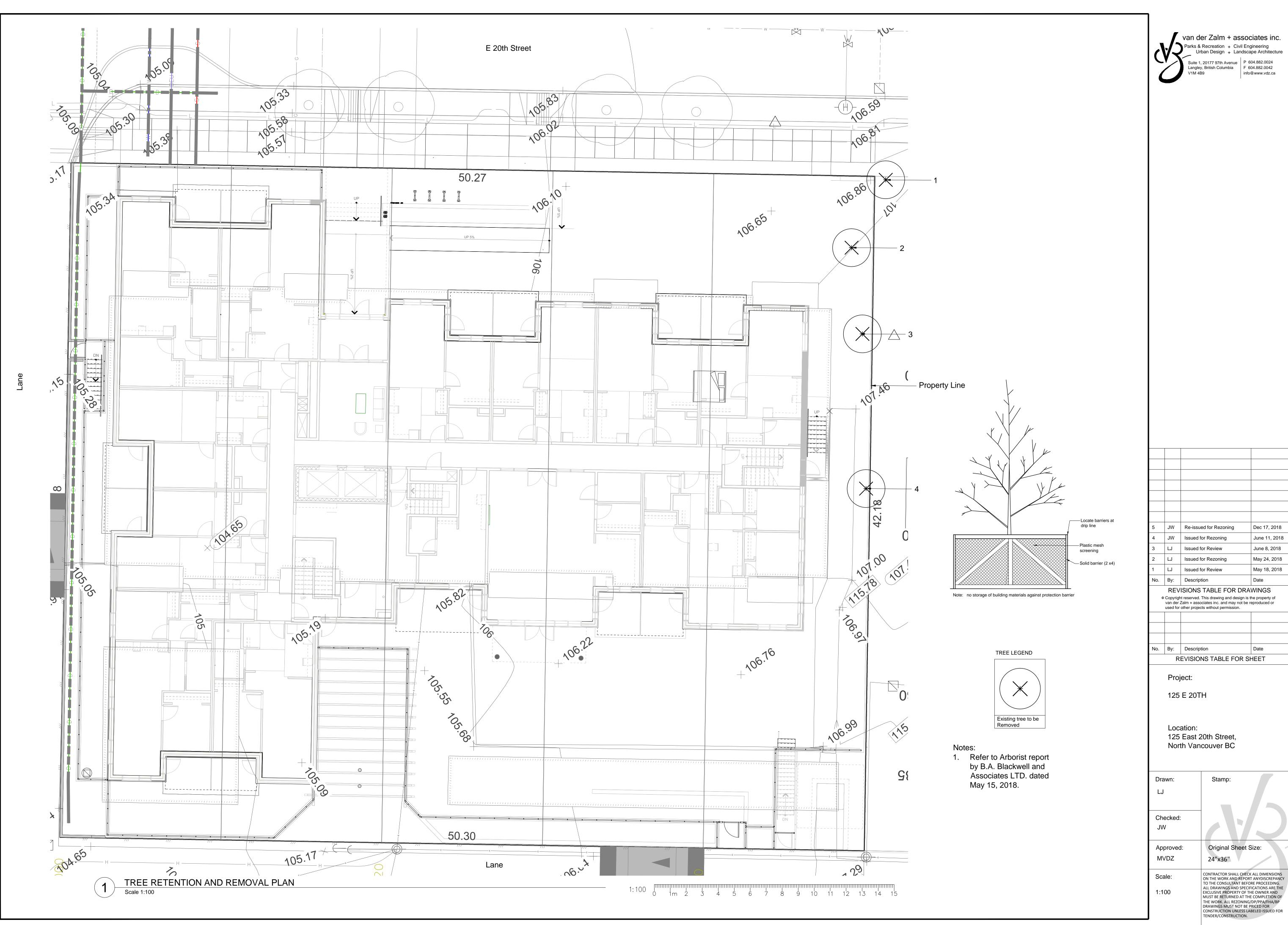
TO THE CONSULTANT BEFORE PROCEEDING.
ALL DRAWINGS AND SPECIFICATIONS ARE THE
EXCLUSIVE PROPERTY OF THE OWNER AND MUST BE RETURNED AT THE COMPLETION OF THE WORK. ALL REZONING/DP/PPA/FHA/BP DRAWINGS MUST NOT BE PRICED FOR CONSTRUCTION UNLESS LABELED ISSUED FOR

Ш

NORTH

20

DP



van der Zalm + associates inc. Parks & Recreation + Civil Engineering
Urban Design + Landscape Architecture Suite 1, 20177 97th Avenue Langley, British Columbia V1M 4B9

P 604.882.0024
F 604.882.0042
info@www.vdz.ca





REMOVAL

AND

Z H

R Ш H R

Dec 17, 2018

June 11, 2018

June 8, 2018

May 24, 2018

May 18, 2018

Original Sheet Size:

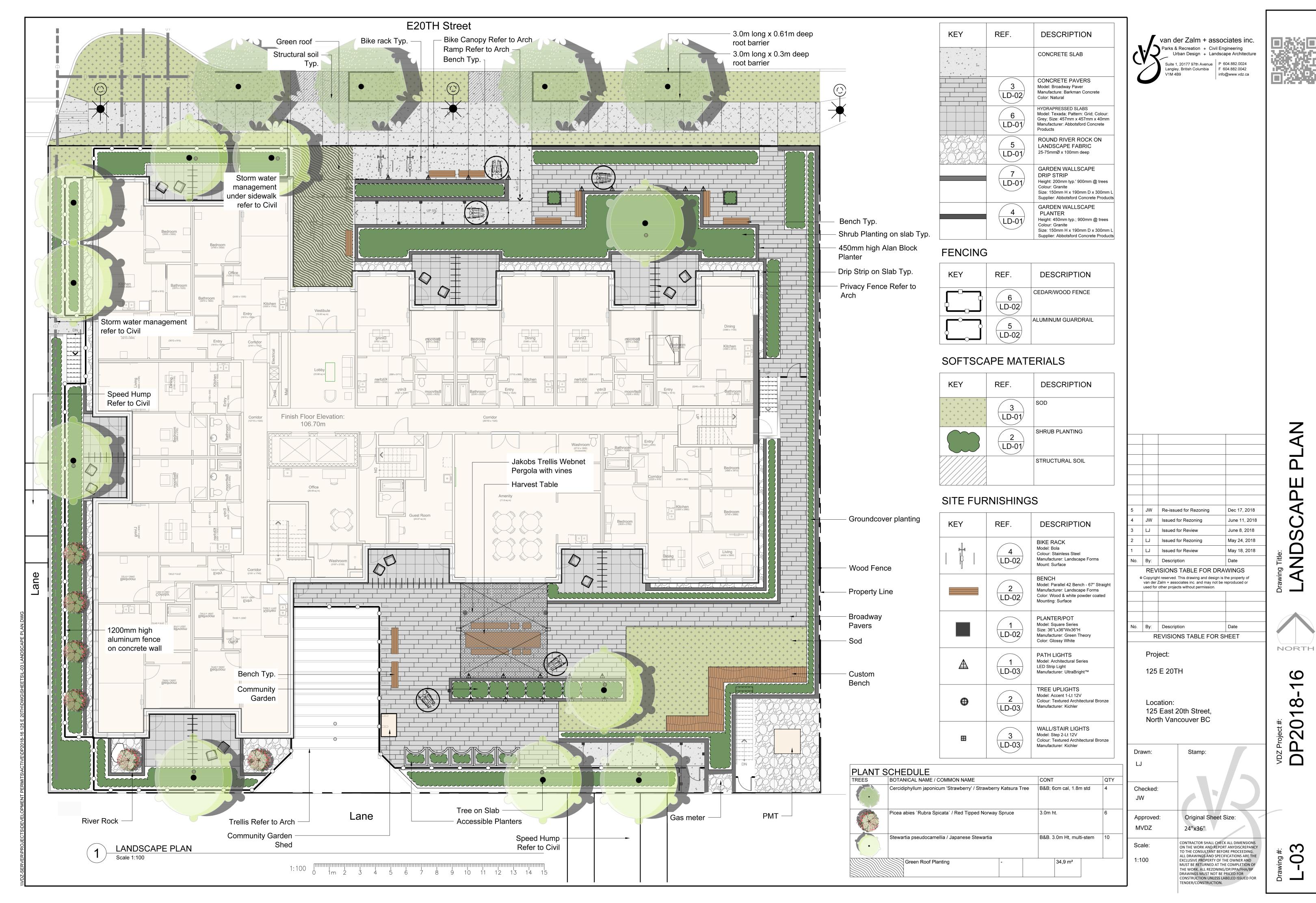
24"x36"

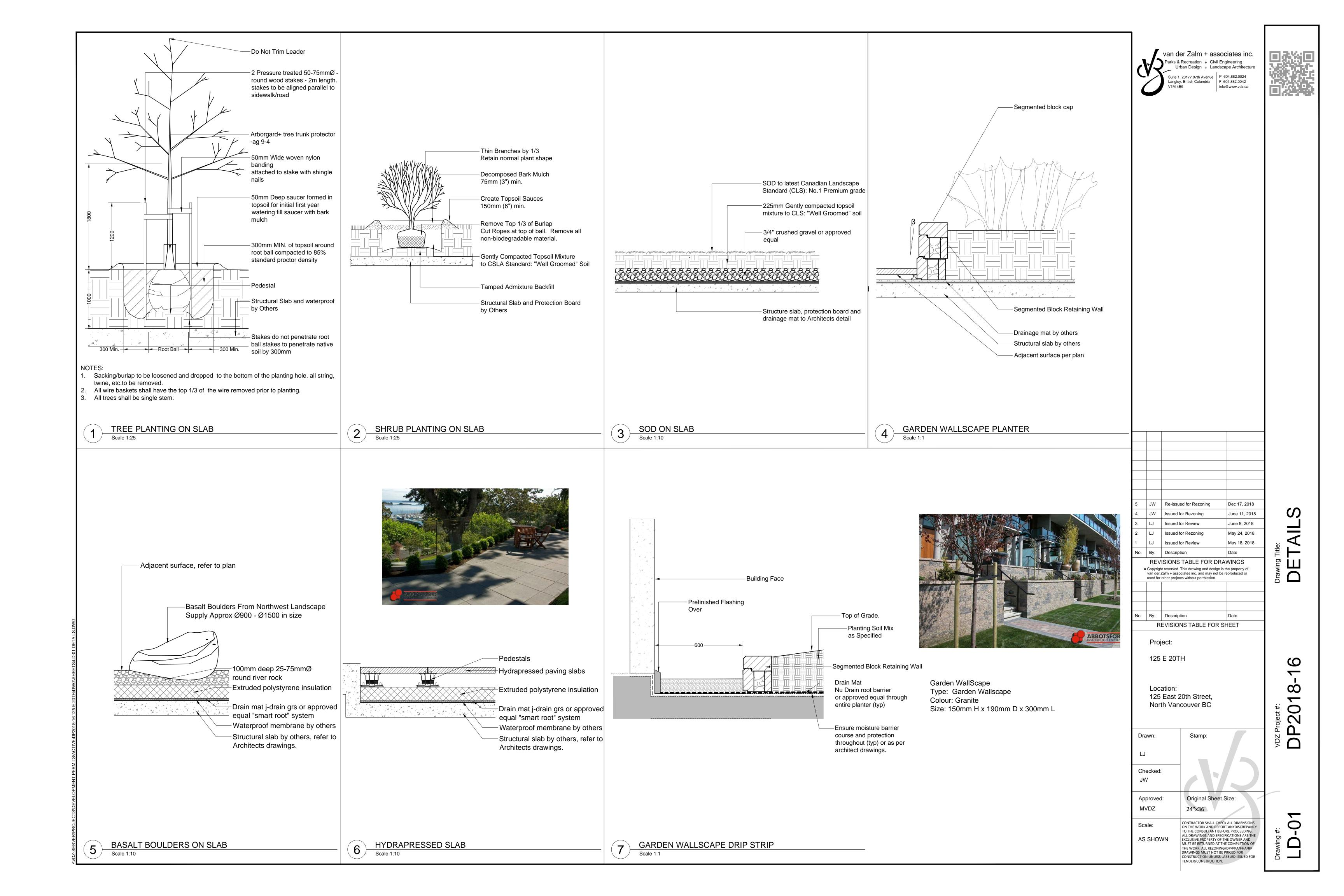
NORTH

9

VDZ Project #: **DP2018-**

0





1. All aluminum to be powder coated black 2. Contractor to provide shop drawings

ALUMINUM GUARDRAIL

Scale 1:20



Model: Parallel 42 Bench Manufacturer: Landscape Forms Color: Wood with white powder coated metal Mounting: Surface Mount 67" Straight Unit



Model: Broadway Paver Manufacture: Barkman Concrete Color: Natural



Model: Bola Bike Rack Manufacturer: Landscape Forms Color: Stainless steel

Mounting: Surface Mount

LANDSCAPE FORMS BOLA BIKE RACK

PARALLEL BENCH

BROADWAY PAVER 3 BRO

NOTES:

Aluminum panel inset

-15mm aluminum picket

- Top channel rail

-Channel rail

picket

-65mm bar stock support post

-15mm solid bar stock support

-65mm bar stock support post

-150mm x 150mm x 10mm base

plate welded to bottom of post

Concrete Retaining wall as per arch and structural

-Bottom channel rail

1. All wood to be Cedar

2. All hardware to be hot dip galvanized 3. Contractor to provide shop drawings.



-1830 max. o.c.--2438 max o.c.-−50mm X 200mm cap rail — -150mm X 150mm corner post -100mm X 100mm line post --50mm X 100mm side support --50mm X 100mm middle rail — -25mm X 150mm fence boards-100mmx100mm post saddle (for line -posts) and 150mmx150mm post saddle (for corner posts) anchored in Concrete Retaining wall as per arch and structural

FRONT ELEVATION

WOOD FENCE Scale 1:20

SECTION

June 11, 2018

Dec 17, 2018

June 8, 2018

May 24, 2018

May 18, 2018

JW Re-issued for Rezoning

JW Issued for Rezoning

LJ Issued for Review LJ Issued for Rezoning

LJ Issued for Review

REVISIONS TABLE FOR DRAWINGS

Copyright reserved. This drawing and design is the property of van der Zalm + associates inc. and may not be reproduced or used for other projects without permission.

REVISIONS TABLE FOR SHEET

Original Sheet Size:

CONTRACTOR SHALL CHECK ALL DIMENSIONS ON THE WORK AND REPORT ANYDISCREPANCY

TO THE CONSULTANT BEFORE PROCEEDING. ALL DRAWINGS AND SPECIFICATIONS ARE THE EXCLUSIVE PROPERTY OF THE OWNER AND MUST BE RETURNED AT THE COMPLETION OF

THE WORK. ALL REZONING/DP/PPA/FHA/BP DRAWINGS MUST NOT BE PRICED FOR CONSTRUCTION UNLESS LABELED ISSUED FOR

TENDER/CONSTRUCTION.

24"x36"

By: Description

lo. By: Description

Project:

125 E 20TH

Location:

Drawn:

Checked:

Approved:

MVDZ

Scale:

AS SHOWN

JW

125 East 20th Street, North Vancouver BC

van der Zalm + associates inc.

Parks & Recreation + Civil Engineering
Urban Design + Landscape Architecture

Suite 1, 20177 97th Avenue Langley, British Columbia P 604.882.0024 F 604.882.0042


info@www.vdz.ca

ving L

 ∞ 20 Z Pro



Model: Architectural Series LED Strip Light Manufacturer: UltraBright™



Model: Accent 1-Lt 12V Colour: Textured Architectural Bronze Manufacturer: Kichler



Model: Step 2-Lt 12V Colour: Textured Architectural Bronze Manufacturer: Kichler

PATH LIGHTS

Scale NTS

2 TREE UPLIGHTS
Scale NTS

3 STAIR/WALL LIGHTS
Scale NTS





JW Re-issued for Rezoning JW Issued for Rezoning June 11, 2018 LJ Issued for Review June 8, 2018 LJ Issued for Rezoning May 24, 2018 LJ Issued for Review . By: Description REVISIONS TABLE FOR DRAWINGS Copyright reserved. This drawing and design is the property of van der Zalm + associates inc. and may not be reproduced or used for other projects without permission. No. By: Description REVISIONS TABLE FOR SHEET Project: 125 E 20TH Location: 125 East 20th Street, North Vancouver BC

Original Sheet Size:

CONTRACTOR SHALL CHECK ALL DIMENSIONS ON THE WORK AND REPORT ANYDISCREPANCY TO THE CONSULTANT BEFORE PROCEEDING. ALL DRAWINGS AND SPECIFICATIONS ARE THE EXCLUSIVE PROPERTY OF THE OWNER AND MUST BE RETURNED AT THE COMPLETION OF THE WORK. ALL REZONING/DP/PPA/FHA/BP DRAWINGS MUST NOT BE PRICED FOR CONSTRUCTION UNLESS LABELED ISSUED FOR TENDER/CONSTRUCTION.

24"x36"

Drawn:

Checked: JW

Approved:

MVDZ

Scale:

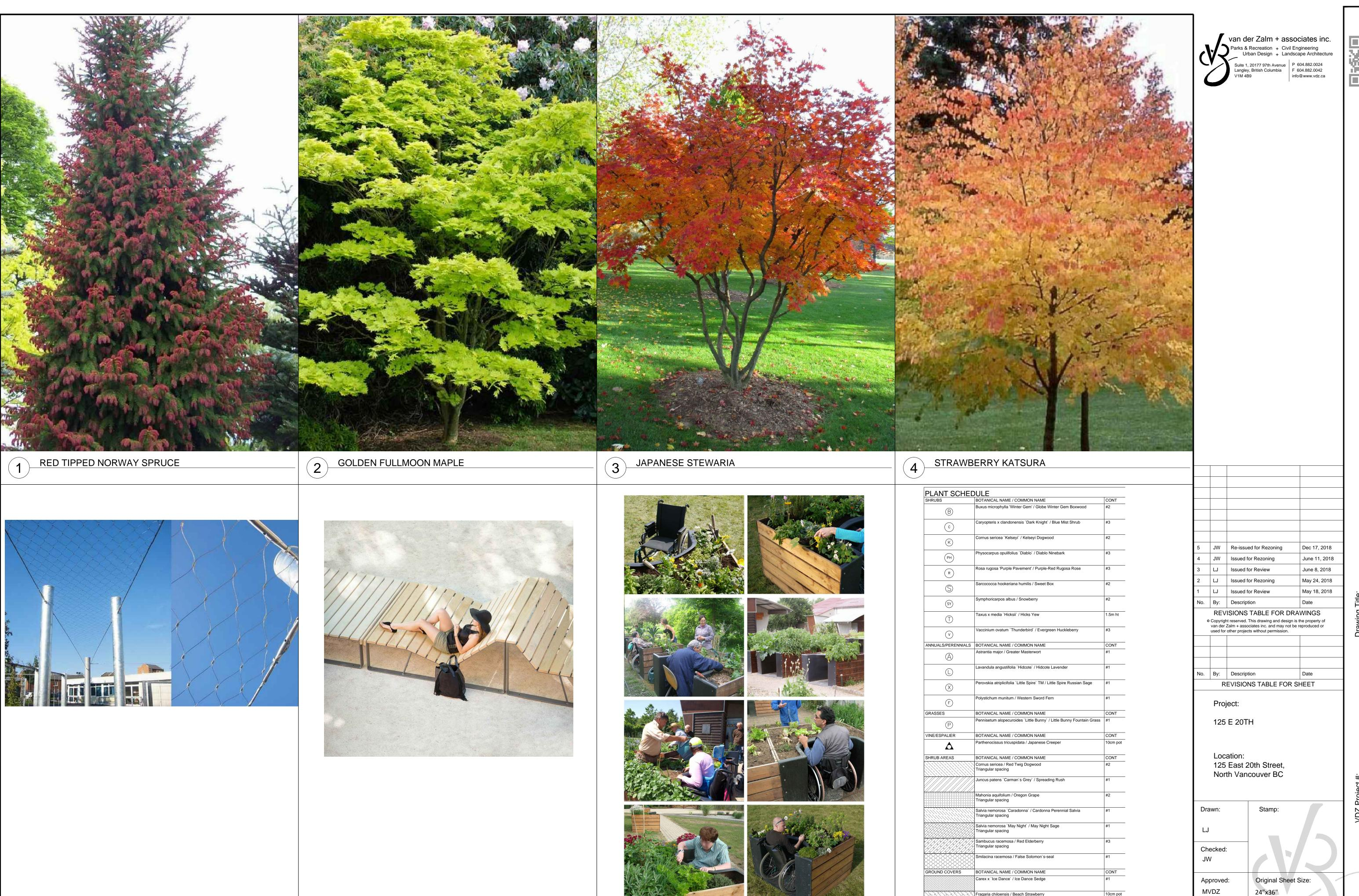
AS SHOWN

VDZ Project #:

DP2018-1

A H

_D-03



ACCESSIBLE PLANTERS

WEBNET PERGOLA

CUSTOM BENCH

 ∞ 20

Fragaria chiloensis / Beach Strawberry

PLANT LIST

CONTRACTOR SHALL CHECK ALL DIMENSIONS ON THE WORK AND REPORT ANYDISCREPANCY TO THE CONSULTANT BEFORE PROCEEDING.

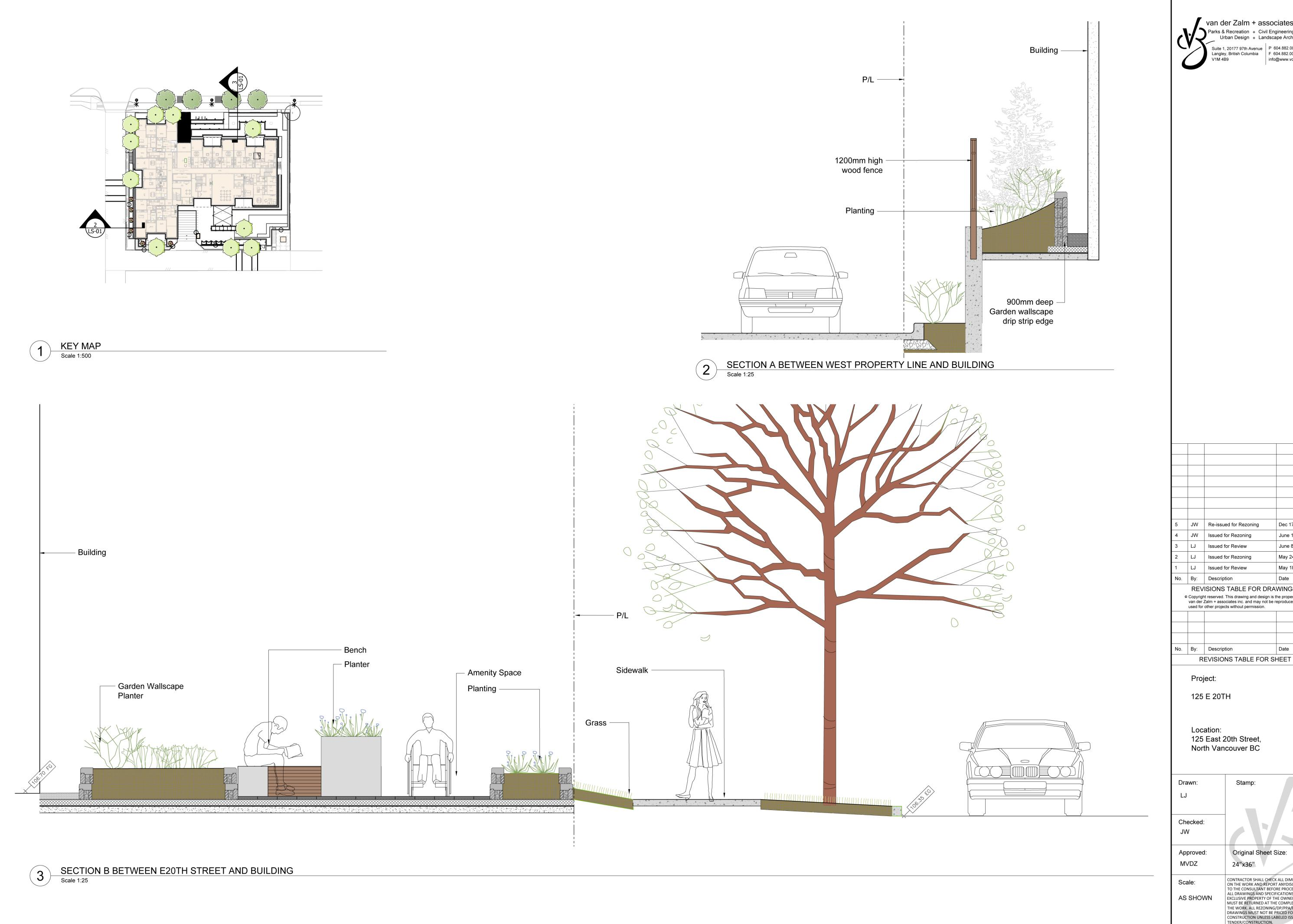
ALL DRAWINGS AND SPECIFICATIONS ARE THE EXCLUSIVE PROPERTY OF THE OWNER AND MUST BE RETURNED AT THE COMPLETION OF

THE WORK. ALL REZONING/DP/PPA/FHA/BP DRAWINGS MUST NOT BE PRICED FOR CONSTRUCTION UNLESS LABELED ISSUED FOR

TENDER/CONSTRUCTION.

Scale:

AS SHOWN



van der Zalm + associates inc. Parks & Recreation + Civil Engineering
Urban Design + Landscape Architecture Suite 1, 20177 97th Avenue Langley, British Columbia V1M 4B9

P 604.882.0024
F 604.882.0042
info@www.vdz.ca



NOL June 11, 2018 June 8, 2018 May 24, 2018 May 18, 2018 REVISIONS TABLE FOR DRAWINGS Copyright reserved. This drawing and design is the property of van der Zalm + associates inc. and may not be reproduced or used for other projects without permission.



 ∞ 20

Original Sheet Size:

CONTRACTOR SHALL CHECK ALL DIMENSIONS ON THE WORK AND REPORT ANYDISCREPANCY TO THE CONSULTANT BEFORE PROCEEDING. ALL DRAWINGS AND SPECIFICATIONS ARE THE EXCLUSIVE PROPERTY OF THE OWNER AND MUST BE RETURNED AT THE COMPLETION OF THE WORK. ALL REZONING/DP/PPA/FHA/BP DRAWINGS MUST NOT BE PRICED FOR CONSTRUCTION UNLESS LABELED ISSUED FOR TENDER/CONSTRUCTION.

24"x36"

0